

FAQs > Help by Connection Type (BT, Internet,...) > Media Streaming und Flow server > Setting up Media Player on a Mac (Mac only)

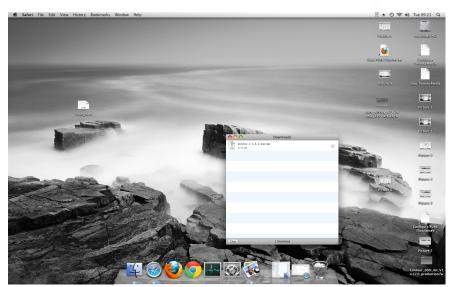
Setting up Media Player on a Mac (Mac only)

Laura - 2021-10-19 - Media Streaming und Flow server

We suggest using Serviio to share your Music to your internet radio although other server software will also work providing it is running uPnP version 1.0

The Mac with the audio or media you want to share must be located on the same network as your radio.

Firstly you need to go tohttp://serviio.org/, then click Download on the menu bar and then click on the link to the version of the Serviio product next to the Apple logo.



When downloaded go to your download list (see the image below)

Double click the Serviio download. You will now seea box pop up (below)

					1.1	
					Blatene G	Vacanoch KD
					e	-
		Downloads			· · ·	Cardinauc
		1 of 43 selected, 188.83 G8 ava	Table			Twenlay Madia
Name		Date Modified	Size	Kind	the second se	STATISTICS.
	flash_player_osx_intel.dmg	26 July 2011, 13:57	6.1 MB	Disk Image		
	nash_player_osx_intel.omg 10.1.dmg	26 July 2011, 13:57 12 Novemb2010, 12:46	90.6 MB	Disk Image		
	i-240_mac.dmg	26 January 2012, 16:14	40 MB	Disk Image	Plature 9	
	I-240 mac.dmg.zip	1 November 2011, 15:05	13.4 MB	ZIP archive		
	Largeoceanwayes-1.m3u	30 Novemb2011, 14:20	4 KB	M3U Plavlist		
	Largeoceanwaves.m3u	17 April 2012, 14:19	4 KB	M3U Playlist	·	Min and
	diaServer-0.95-88ffbb2-OSX.dmg	7 October 2013, 13:06	76.2 MB	Disk Image		
	LUser_Guide.pdf	29 June 2011, 11:30	844 KB	Portat (PDF)		Different 1
	low_Server_MSetup_5-1.1.11.mpkg	20 Decemb2010, 08:50	6.1 MB	Installckage	Rune AirRiny U74, 16 May 119, pre-10-lay	
V PURE	low_Server_MSetup_5-2.1.11.mpkg	20 Decemb2010, 09:50	6.1 MB	Installckage	Catal Color and Colora	
	low_Server_MSetup_5=3.1.11.mpkg	20 Decemb2010, 08:50	6.1 MB	Installckage		-
	low_Server_MSetup_5.1.11 2.mpkg	20 Decemb2010, 08:50	6.1 MB	Installckage		
	low_Server_MSetup_5.1.11 3.mpkg	20 Decemb2010, 08:50	6.1 MB	Installckage		
PURE_	low_Server_MSetup_5.1.11 4.mpkg	20 Decemb2010, 08:50	6.1 MB	Installckage		
PURE_	low_Server_MX_Setup_5.1.11.mpkg	20 Decemb2010, 09:50	6.1 MB	Installckage	H	
Pi PUREFI	owServerMacSetup.zip	23 Septem 2013, 09:56	5.9 MB	ZIP archive	Carbon Comment	190
Ulicks	tart Guide.pdf	29 June 2011, 11:31	272 KB	Portat (PDF)	Contraction of the local division of the loc	
RealPla	verSP.dmg	9 December 2010, 19:20	24 MB	Disk Image	and a second second	Distance 0
🕨 📄 servilo	-0.6.1-osx	26 January 2012, 16:21		Folder		victane s
	-0.6.1-osx.tar	26 January 2012, 15:49	25.5 MB	tar archive		
	-1-1.3.1-osx	Today, 09:21		Folder	and the second se	and the second
	-1-1.3.1-05x.tar	Today, 09:21	37.3 MB	tar archive	and a second of	LIGHT-LIN
Support P Service		16 October 2013, 16:04		Folder	and the second sec	(Andrews A)
	-1.3.1-osx (1)	16 October 2013, 16:16		Folder	and the second sec	CP CONSERVED OF
	-1.3.1-osx (1) 2	16 October 2013, 16:16		Folder		8
	-1.3.1-osx (1) 2	16 October 2013, 16:17		Folder	Picture 6	Trump
	-1.3.1-05x (1) 3 -1.3.1-05x (1).tar.oz	16 October 2013, 16:17 16 October 2013, 16:15	27.9 MB	azip crchive	A DESCRIPTION OF A DESC	
					in the	
	-1.3.1-osx 2	16 October 2013, 16:05		Folder	-	CHARGENE S
	-1.3.1-osx 3	Today, 09:17			and the second s	
	-1.3.1-osx.tar	Today, 09:17	37.3 MB	tar archive	State of the Area	
	-1.3.1-osx.tar.gz	16 October 2013, 16:04	27.9 MB	gzip crchive		
	y_Setup=Twon6_release20120314	3 April 2012, 14:29	13.3 MB	Application	and the second second with the	Concession in the local division in the loca
	MediaServer_MOSX_6.0.28.mpkg	22 October 2010, 05:14	7.3 MB	Installckage	the start	Configure PURE
	/Special_Setup	3 April 2012, 16:09	12.6 MB	Application		Hewsener
⇒ vnc−E4	_5_4-universal_macosx.dmg	16 June 2010, 18:17	5 MB	Disk Image	· ·	BRANK (2)
WM Co	mponents 2.3.4.1.dmg	3 August 2010, 13:51	23.5 MB	Disk Image	The second	and the second second
and the second second	and the state of t	AND ASIA		1.00000000		11111
Constant and the second		Contraction of the local division of the loc	The Parage	and the second s		STATISTICS
	San Balling Control of Street Street	And the state of t	CD 2 Store		CHECKE CONTRACTOR	Picture 7
and the second second	the show the states	Sand Street Street	Con Constant	Constitution .	A TOTAL STREET, SALES AND	and the second
		and the second second	-			2420 C
and the second second						
			15 5 (3)		A CONTRACTOR OF THE OWNER	Contour 2001 Al
						4.57.0 productio

Double click Serviio (highlighted) you will then see the image below appear

0	serviio-1-1.3.1-osx	
1	of 2 selected, 188.82 GB available	
Name	Date Modified	Size
Serviio	Today, 09:21	36.4 MB
Serviio-Console	Today, 09:21	4.3 MB
) + + (

You now need to double click Serviio and then Serviio- Console

Then wait for the Serviio Console interface to appear (it can take several minutes, see image below)

00			Serv	iio console 1.3.1			
Status	Library	Delivery	Metadata	Presentation	Remote	Console settings	About
Server Status							
Below is the sta not affected.	atus of the	e UPnP/DLNA	server. Feel	free to start/sto	op the serve	er. The actual Serviic	process is
erver Status:	Running						
	_						
Start server	Sto	op server					
Renderer Profil	le						
						ill affect how Servii	
communicates	with the o	levice. Partici	ular devices	may require a pa	articular co	mmunication protoc	:ol.
IP Address	Dev	ice Name		Profile		Re	fresh
• 192.168.1.	100 Jong	go A2		Generic DLNA	profile		
• 192.168.1.	103 Sen:	sia 200D Conn	ect	Generic DLNA	profile	Rei	move)
Fnable acc	ess for ne	w devices	Default	Access group:	No restric	tion 🛟	
M Enable acc							
Network Settir	· · · · · · · · · · · · · · · · · · ·						
Network Settir Bound IP addre	· · · · · · · · · · · · · · · · · · ·	omatically de	etected 🗘				
Network Settir	· · · · · · · · · · · · · · · · · · ·	omatically de	etected 🗘				
Network Settir	· · · · · · · · · · · · · · · · · · ·	omatically de	etected 😫			Rese	et) (Save
Network Settir	· · · · · · · · · · · · · · · · · · ·	omatically de	etected 文			Rese	et Save

If your collection is on your computer then click onLibraryon the Serviio console menu bar and then on "Add local" to the right of the white box

With a typical iTunes setup your music will be in the Music folder of your username (ours is techsupport)

In turn, click once on:

"Music"

0 0	Or	ben
	techsupport 👚	•
Name	٨	Date Modified
🔲 Desktop		Tuesday, November 26, 2013 4:25 PM
Documents		Tuesday, June 15, 2010 12:01 PM
🔯 Downloads		Tuesday, November 26, 2013 4:20 PM
📠 Library		Tuesday, July 26, 2011 1:48 PM
Movies		Tuesday, April 3, 2012 2:30 PM
🛄 Music		Wednesday, April 18, 2012 9:53 AM
Pictures		Wednesday, April 18, 2012 9:54 AM
💿 Public		Wednesday, October 22, 2008 11:43 AM
🔯 Sites		Tuesday, October 28, 2008 2:40 PM
🚞 twonkymedia		Friday, July 16, 2010 9:37 AM
F	ile Format: All Files	\$
		Cancel Choose

"iTunes"

00	Ot	pen
	Music	\$
Name		Date Modified
🚞 GarageBand		Wednesday, October 22, 2008 2:47 PM
🚞 iTunes		Thursday, July 11, 2013 11:14 AM
🚞 Twonky		Thursday, March 7, 2013 10:36 AM
	File Format: All Files	•
		Cancel Choose

"iTunes Music" -make sure you just highlight the line at this stage. You then need to click on "Choose"

You then need to select the media type you would like to share on the Serviio console select

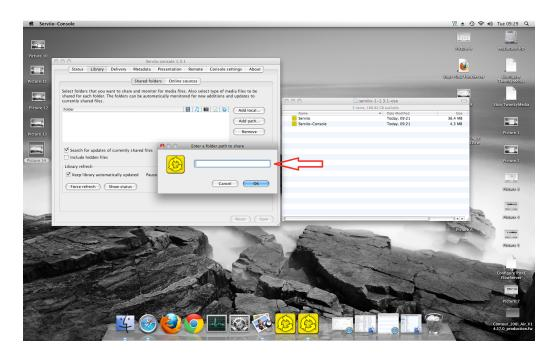
Music by ticking this icon

0			Serv	iio console 1.3.	1		
Status	Library	Delivery	Metadata	Presentation	Remote	Console settings	About
			Shared fo	ders Online s	sources		
	ach folder.					ct type of media file additions and upda	
Folder					BJI		d local)
Users/techs	upport/Musi	ic/iTunes					d path)
					Λ.		
					Λ	R	emove
1					43		
	or updates hidden files	of currently	shared files		- 11		
Library refr		·			- 11		
		natically upd	ated Pau	se between refre	shes mou	tes): 5	
a keep m	stary auton	accury upo	ated rau	se between terre	siles (illing	(63).	
Force re	fresh (Show statu	s				
							-
						Rese	t) (Sav

Click Save and you are now ready to stream to your radio

If you are ready to stream then go to the next section in this guide.

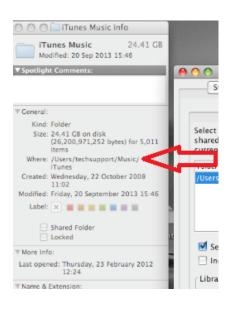
If you don't keep your Music in a "standard" location then you need to click onlibrary > add pathand enter the location of your music



Hint- To find the location go to Finder and click on your user name (see image below) where our username is "techsupport"

00	🗇 techsupport	0
< >		٩
▼ DEVICES	Name	 Date Modified
🗖 iDisk	Album Artwork	16 October 2013,
	ITunes Library Extras.itdb	11 July 2013, 11:1
▼ PLACES	iTunes Library Genius.itdb	13 January 2009, :
🔜 Desktop	iTunes Library.it	11 July 2013, 11:1
ftechsupport	V Tunes Music	20 Septem 2013
Applications	808 State	22 October 2008,
Documents	▶ 🛄 ABBA	22 October 2008,
	AC_DC	22 October 2008,
▼ SEARCH FOR	AC-DC	22 October 2008,
🕒 Today	Afro Celt Sound System	22 October 2008,
Yesterday	Alanis Morissette	22 October 2008,
Past Week	Alice in Chains	22 October 2008,
All Images	All Saints	22 October 2008,
All Movies	Anthea	22 October 2008,
	Aphex Twin	22 October 2008,
All Documents	Audioweb	22 October 2008,
	Automatically Add to iTunes	19 May 2010, 14:5
	Avril Lavigne	22 October 2008,
	Babylon Zoo	22 October 2008,
	Badly Drawn Boy	22 October 2008,
	Beth Orton	22 October 2008,
	Bill Hicks	22 October 2008,
	Billie Holiday	22 October 2008,
	Björk	22 October 2008,
	Black Eyed Peas	22 October 2008,
	▶ 🛄 Blur	22 October 2008,
	🔻 🚞 Bob Marley & The Wailers	16 October 2013,
	desktop.ini	29 July 2008, 08:4
	V 🖾 Legend	22 October 2008, 👗
	D 01 Is This Love.mp3	29 July 2008, 09:0 +
	C)4 + (
	1 of 209 selected, 188.11 GB available	10
A DESCRIPTION OF THE OWNER.		and the second

Right click on "Music" and click "get info"





Beside "Where", this is your file path, enter this here

You also need to select the media type you would like to share on the Serviio console select Music by ticking this icon

gs About
files to be dates to
Add local)
Add path)
Remove
eset Sav

Click Ok and then save, you are now ready to stream to your radio

On your radio select theMedia Playersource and your radio will start automatically scanning for new servers available on the same network. If it doesn't scan or you have already performed a scan, then you can instruct the radio to search for new servers by pressingOptions > Media Player Settings > Media Server > Scan For Servers.

You should now see the name of your server select this and you will see all your content, you can now select and play.